

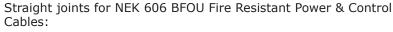


## CFRZHMPJ - Low Voltage Cable Joint Kits

Chemical + Fire Resisting (+ Immersion) + Zero Halogen








• Single & Multi Core 1.5mm<sup>2</sup> to 300mm<sup>2</sup>



## Features and benefits:

- Rated voltage 1000V
- Tested and approved to:
  - => BS EN 50393:2015 Test methods and requirements for accessories for use on distribution cables of rated voltage 0,6/1,0 (1,2) kV
- IEC 60331-1 (90mins Fire & Vibration + 15 Mins Immersion)
- BS 6387:2013 Test method for resistance to fire of cables required to maintain circuit integrity under fire conditions (categories C, W & Z)
- IEC 61034-2:2005+A1:2013 Measurement of smoke density of cables burning under defined conditions.
- BS 6899—oil resistance
- Low Hazard Isocyanate free JEM resin
- Twin pack mixing in clear laminate sachets
- Extremely low viscosity resin with enhanced adhesion
- Rigid glass reinforced phenolic joint shells which are Chemical resisting, Fire retardant and LSOH.
- Slim-line design for use with compression connectors.
- · Requires compression connectors which are supplied separately













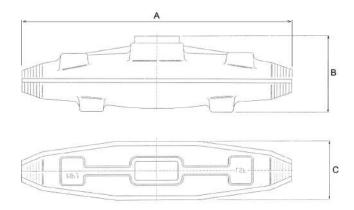


## **Technical Information:**

- Low Voltage Straight Joints for 600/1000 Volt NEK 606 BFOU fire Performance cables.
- Tested and approved to BS EN 50393: 2015
- · Fire tests on complete joints to
  - => IEC 60331-1 (90mins + 15 mins immersion)
  - => BS 6387 categories C, W & Z

## **General Technical Data:**

In this range a Phenolic resin shell is used to provide excellent resistance to Hydrocarbons found in Oil, Gas and Petrochemical installations. Tests to demonstrate the chemical resistance of both the shell and the sealing putty have been carried out to BS6899 using ASTM oils, numbers 2 and 3. This calls for 24 hour immersion at 100°C and specifies permissible changes in mechanical properties before and after ageing. In each case minimal changes were observed after immersion in both oils, under conditions where most conventional polymers used in cable construction would not survive.



|           | Shell Dimensions (mm) |     |     |  |  |
|-----------|-----------------------|-----|-----|--|--|
|           | Α                     | В   | С   |  |  |
| CFRZHMPJ3 | 405                   | 100 | 80  |  |  |
| CFRZHMPJ4 | 430                   | 110 | 90  |  |  |
| CFRZHMPJ5 | 560                   | 160 | 130 |  |  |
| CFRZHMPJ6 | 740                   | 180 | 145 |  |  |
| CFRZHMPJ7 | 870                   | 190 | 145 |  |  |

| Taint Calcution     |             |            |            |            |                    |  |  |  |
|---------------------|-------------|------------|------------|------------|--------------------|--|--|--|
| Joint Selection     |             |            |            |            |                    |  |  |  |
| Conductor           | Single Core | Two Core   | Three Core | Four Core  | Connector Required |  |  |  |
| 1.5 mm <sup>2</sup> | CFRZHMPJ-3  | CFRZHMPJ-3 | CFRZHMPJ-3 | CFRZHMPJ-3 | BT2CS              |  |  |  |
| 2.5 mm <sup>2</sup> | CFRZHMPJ-3  | CFRZHMPJ-3 | CFRZHMPJ-3 | CFRZHMPJ-3 | BT2CS              |  |  |  |
| 4 mm²               | CFRZHMPJ-3  | CFRZHMPJ-4 | CFRZHMPJ-4 | CFRZHMPJ-4 | BT6CS              |  |  |  |
| 6 mm²               | CFRZHMPJ-3  | CFRZHMPJ-4 | CFRZHMPJ-4 | CFRZHMPJ-4 | BT6CS              |  |  |  |
| 10 mm <sup>2</sup>  | CFRZHMPJ-3  | CFRZHMPJ-4 | CFRZHMPJ-4 | CFRZHMPJ-4 | BT1CS              |  |  |  |
| 16 mm²              | CFRZHMPJ-3  | CFRZHMPJ-4 | CFRZHMPJ-4 | CFRZHMPJ-4 | BT16CS             |  |  |  |
| 25 mm <sup>2</sup>  | CFRZHMPJ-3  | CFRZHMPJ-4 | CFRZHMPJ-4 | CFRZHMPJ-4 | BT25CS             |  |  |  |
| 35 mm²              | CFRZHMPJ-3  | CFRZHMPJ-4 | CFRZHMPJ-4 | CFRZHMPJ-5 | BT35CS             |  |  |  |
| 50 mm <sup>2</sup>  | CFRZHMPJ-4  | CFRZHMPJ-4 | CFRZHMPJ-5 | CFRZHMPJ-5 | BT50CS             |  |  |  |
| 70 mm²              | CFRZHMPJ-4  | CFRZHMPJ-5 | CFRZHMPJ-5 | CFRZHMPJ-5 | BT70CS             |  |  |  |
| 95 mm²              | CFRZHMPJ-4  | CFRZHMPJ-5 | CFRZHMPJ-5 | CFRZHMPJ-5 | BT95CS             |  |  |  |
| 120 mm²             | CFRZHMPJ-4  | CFRZHMPJ-5 | CFRZHMPJ-6 | CFRZHMPJ-6 | BT120CS            |  |  |  |
| 150 mm <sup>2</sup> | CFRZHMPJ-5  | CFRZHMPJ-5 | CFRZHMPJ-6 | CFRZHMPJ-6 | BT150CS            |  |  |  |
| 185 mm²             | CFRZHMPJ-5  | CFRZHMPJ-6 | CFRZHMPJ-6 | CFRZHMPJ-6 | BT185CS            |  |  |  |
| 240 mm <sup>2</sup> | CFRZHMPJ-5  | CFRZHMPJ-6 | CFRZHMPJ-7 | CFRZHMPJ-7 | BT240CS            |  |  |  |
| 300 mm²             | CFRZHMPJ-5  | CFRZHMPJ-6 | CFRZHMPJ-7 | CFRZHMPJ-7 | BT300CS            |  |  |  |





